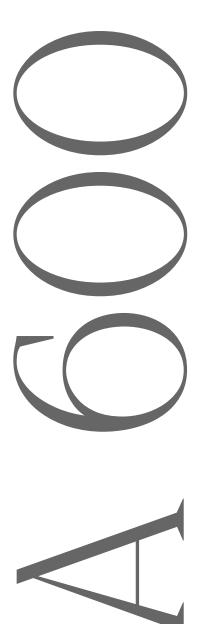
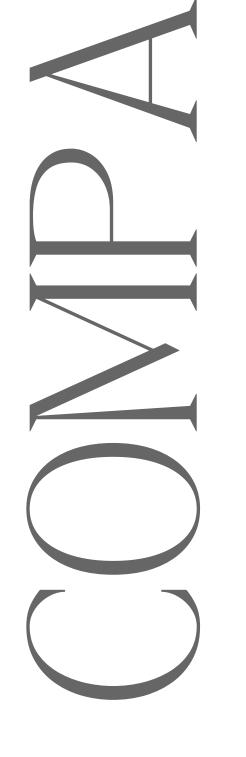


AEG PARTITIONS Acoustic Moving Partitions Manufacture Installation Maintenance













COMPACT 600

The Compacta system is designed to offer an affordable solution where a relatively strong, yet light interior divider is specified. It is excellent alternative solution where traditional shutters are deemed too bulky, impracticable or expensive. The competitive divider is supplied as a made to measure product. An optional installation service is available.





Headrail/hinge system avoids any need for a floor track. Please note this image shows optional pelmet fitted.

Custom made to fit recess. Cost effective horizontal shutter. Proven in commercial use. Easier access for wheelchair users. Durable and moisture resistant. Integral magnetic catch supplied. Lock option available. Requires no floor track. Easy to clean. Light & smooth operation.





COMPACT 600

PRODUCT FEATURES:

Suitable for recesses from 650mm to 10m+ Fits easily into an existing opening or 'knock through' No floor track required - ensuring ultra-smooth operation. Tough washable panels - ideal for commercial and domestic use. Ideal for wheelchair use.

Extruded PVC panels are of a double-skinned honeycomb construction.

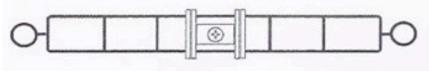
Compact 600 hinges are formed from a solid PVC extrusion, ensuring added durability.

Panels are suspended by means of articulating twin-wheel carriers with grooved wheels to bronze shank connected to the panel.

SPECIFICATIONS: PANELS

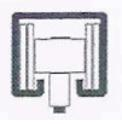
Extruded PVC panel uses a double-skinned honeycomb construction.

DEPTH: 10mm WIDTH: 120mm (Inc hinge) HEIGHT: upto 2640mm PANEL STACK: Static 100mm + 125mm per metre. (Applies to single-draw only. Details for twin-draw are available on request.)



TRACK

Extruded aluminium twin rail section with an anodized bronze finish. WIDTH: 28mm HEIGHT: 23mm



TRACK COVER (OPTIONAL)

Matching wooden pelmet conceals track. **WIDTH**: 65mm **HEIGHT**: 33mm



AEG COMPACTA 600 SYSTEM

The Compact 600 combines excellent durability, good-looks and ease-of-use in a design that is well suited to a very wide range of commercial, public sector and residential applications. Developed over a

20 year period, the Compact 600 door/shutter system has been designed to offer a very low maintenance and highly cost-effective solution where a moveable partition is specified.

